BMW 2006 X5 Sports Activity Vehicle

X5 3.0i X5 4.4i X5 4.8is

Ø

D



44

0



The 2006 X5 SAV: The perfect vehicle for the road ahead whether it's an Interstate or a gravel drive







Designed for BMW-style performance – no matter which road you take



The view from your seat of command: clear, elegant, enticing.

-

0.6

M 🖁 VU 4134

When it comes to horses, the more the merrier. The 355-hp X5 4.8is

Turns heads like a 355-horsepower drill.



M°VU 4134

BMW: Building impressive machines for over 80 years.



On-track performance. Buckle up.





Xenon Adaptive Headlights optimize road illumination when entering a curve or bend, helping to enhance safety when driving at night. Sensors continuously monitor the vehicle's driving data to determine the direction and how much to swivel the headlights – up to 15 degrees to the left or right. (std. in X5 4.8is and X5 4.4i; opt. in X5 3.0i)



Panoramic moonroof with two-piece glass panels features fully electric slide and lift control. Includes comfort opening/closing function, a wind deflector to help keep the wind out, and an electric sun shade to help shield cabin from excessive heat. (std. in X5 4.8is; also available as a standalone option in X5 3.0i and X5 4.4i)



A four-spoke power tilt/telescopic leatherwrapped multi-function steering wheel lets you keep both hands on the wheel while adjusting audio settings, cruise control and the accessory phone. (std. in X5 4.4i and X5 3.0i. Not available in X5 4.8is)



Heated steering wheel keeps your hands warm on cool days, letting you drive without gloves. (opt. in X5 4.8is; opt. in X5 4.4i and X5 3.0i, and requires Cold Weather Package)



Comfort seats cradle both the driver and frontseat passenger with 16-way power adjustments, including four-way settings for lumbar support and headrest, plus two-way upper backrest angle adjustment for totally individualized support and comfort. (opt. in X5 4.8is and X5 4.4i; not available in X5 3.0i)



Lumbar support for front seats adds four-way adjustable comfort for the lower back. Lumbar support can be adjusted up/down and in/out. (std. in all models)



STEPTRONIC automatic transmission provides a choice of three modes: "Drive," which incorporates BMW's Adaptive Transmission Control; "Sport" automatic, for a more dynamic shift pattern; and STEPTRONIC automatic, for the hands-on control of a manual without using a clutch. (5-speed STEPTRONIC automatic transmission opt. in X5 3.0i; six-speed STEPTRONIC automatic transmission std. in X5 4.8is and X5 4.4i)



The close shift pattern of the **6-speed manual transmission**, standard in the X5 3.0i, delivers a precise, athletic feel for a more dynamic driving experience. (Not available in X5 4.8is or X5 4.4i)



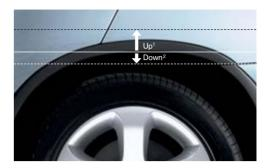
On-board navigation system uses the GPS (Global Positioning System) satellites and BMW technology to help show – and tell – you the way to your destination. BMW's upgraded eight-function on-board computer is included with the DVD-based navigation system, as are controls for the audio system and (accessory) phone. Cassette deck replaces CD player. (opt.in all models)



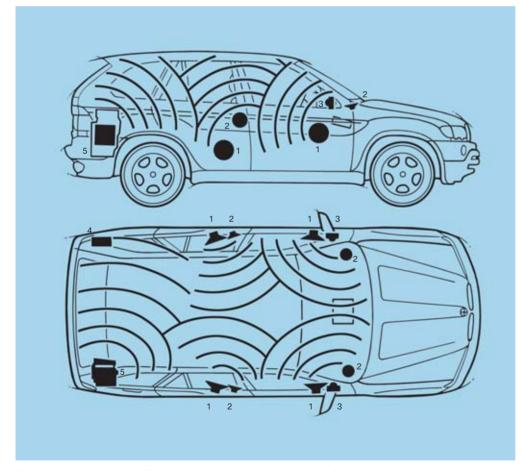
The **on-board computer** supplies you with useful travel information. In addition to basic data – outside temperature, average fuel economy, expected range on remaining fuel, and average speed – the eight-function on-board computer indicates a driver-set speed limit warning, distance to destination, and estimated time of arrival. (std. in all models)



Heated rear seats provide left and right rear-seat passengers with welcome warmth at the touch of a button. (std. in X5 4.8is; opt. in X5 4.4i and X5 3.0i, and requires Cold Weather Package)



Adjustable Ride Height raises the vehicle 1.5"¹ to help protect the undercarriage of the X5 when driving over rough roads, and lowers the vehicle 0.8"² when stopped to ease entry and exit. (std. in X5 4.8is; opt. in X5 4.4i and X5 3.0i, and requires Sport Package)



Upgraded audio system offers 12 speakers, including two subwoofers in the cargo compartment and two tweeters in the rear seating area, for incredibly lifelike sound. The system includes Digital Sound Processing, which can be set to create three different acoustic environments, such as a cathedral, concert hall and jazz club. (std. in X5 4.8is; opt. in X5 4.4i and X5 3.0i)



Park Distance Control uses eight sensors – four in front, four in the rear – to help you judge how close you are to other cars and unseen objects when parking. The warning beeps become faster as the bumper approaches the object, turning into a constant tone when the distance is less than 12 inches. (std. in X5 4.8is and X5 4.4i; opt. in X5 3.0i)

Combinations.

Materials	Leathe	rette ¹		Dakota	a Leather ²		Nappa Le	ather ³
Interior/Upholstery Colors	Sand Beige	Black	Sand Beige	Gray	Truffle Brown	Black	Cream Beige	Black
Exterior Colors								
300 Alpine White	•	•	•	•	•	•		
668 Jet Black	•	•	•	•	•	•		
354 Titanium Silver Metallic		•		•		•	•	•
472 Sterling Gray Metallic		•		•		•		
440 Stratus Gray Metallic		•		•		•		
481 Kalahari Beige Metallic	•	•	•			•		
349 Olivine Green Metallic	•	•	•			•		
A11 Highland Green Metallic	•	•	•	•	٠	٠		
482 Toledo Blue Metallic	•	•	•	•	٠	٠		
475 Black Sapphire Metallic	•	•	•	•	٠	٠	•	•
381 LeMans Blue Metallic ⁴							•	•
405 Imola Red ⁴							•	•
Interior Trims								
Dark Grain Poplar Wood ⁵		States Training		READER	Sec. 1. Sec.			
Light Grain Poplar Wood ⁶			R. Sector St.			-		
Anthracite Maple Wood ⁷	1 Nulling Price	NER PLAT		ACCOUNTS OF	100 C 100			assessme
Graphite ⁸								

1 Leatherette upholstery: Standard in X5 3.0i. Not available in X5 4.4i or X5 4.8is.

2 Dakota Leather upholstery: Standard in X5 4.4i. Optional in X5 3.0i and included in Premium Package. Not available in X5 4.8is.

3 Nappa Leather upholstery: Exclusive to X5 4.8is only. Not available in X5 3.0i or X5 4.4i.

4 LeMans Blue Metallic and Imola Red exterior paint: Exclusive to X5 4.8is only. Not available in X5 3.0i or X5 4.4i.

5 Dark Grain Poplar Wood interior trim: Standard in X5 3.0i and X5 4.4i. No-cost option in 4.8is.

6 Light Grain Poplar Wood interior trim: No-cost option in all models.

7 Anthracite Maple Wood interior trim: No-cost option in all models.

 ${\bf 8}\,$ Graphite interior trim: Standard in X5 4.8is. Not available in X5 3.0i and X5 4.4i.

Performance and efficiency	3.0i	4.4i	4.8is	Exterior	3.0i	4.4i	4.8is
3.0-liter, 225-hp dual overhead cam (DOHC), 24-valve inline 6-cylinder engine with Double-VANOS	•			17 x 7.5 Star Spoke (Styling 130) cast-alloy wheels, and 235/65R-17 all-season tires	•		
steplessly variable valve timing 4.4-liter, 315-hp 32-valve V-8 engine,	-		18 x 8.5 Double Spoke (Styling 153) cast-alloy wheels, and 255/55R-18 all-season tires		•		
4 overhead camshafts, Valvetronic, and steplessly variable intake manifold		•		18 x 8.5 Y Spoke (Styling 131) cast-alloy wheels, and 255/55R-18 all-season tires			
4.8-liter, 355-hp 32-valve V-8 engine, 4 overhead camshafts, Valvetronic, and			•	18 x 8.5 Star Spoke (Styling 183) cast-alloy wheels, and 255/55R-18 all-season tires		•	
steplessly variable intake manifold	•			19 x 9.0 front / 19 x 10.0 rear Star Spoke			
6-speed manual transmission 5-speed electronically controlled automatic	•			(Styling 132) wheels, and 255/50R-19 front, 285/45R-19 rear performance tires ²		O ¹	
transmission with Adaptive Transmission Control and STEPTRONIC gear selection, including Sport mode	0			20 x 9.5 front / 20 x 10.5 rear Star Spoke (Styling 168) wheels, and 275/40R-20 front, 315/35R-20 rear performance tires ²			٠
6-speed electronically controlled automatic transmission with Adaptive Transmission Control		•	•	Spare tire – 235/65R-17 all-season tire on 17 x 7.5 cast-alloy wheel	•	•	
and STEPTRONIC gear selection, including Sport mode					•		
				Xenon Adaptive Headlights with auto-leveling	0	•	٠
				Halogen free-form low-beam headlights	•		
Handling, ride and braking				Halogen free-form foglights	•	•	•
xDrive all-wheel drive system	•	•	•	High-pressure liquid headlight cleaning system			٠
All Season Traction for all-wheel drive	•	•	•	Dual power/heated outside mirrors	•	•	•
Dynamic Stability Control (DSC-X) with Cornering Brake Control	•	•	•	Intermittent rain-sensing windshield wipers with adjustable and vehicle-speed-sensitive wiping			-
Dynamic Brake Control	•	•	•	interval, single-wipe control, windshield-washer	•	•	•
Hill Descent Control (HDC)	•	•	•	system with heated washer jets			
Double-pivot strut-type front suspension	•	•	•	Rear-window wiper/washer with adjustable wiping interval	•	•	٠
Front subframe with dual hydraulic mounts	•	•	•	Roof rails	_		_
Self-leveling rear axle with air springs	0	•	•	(accommodate various BMW roof carrier systems)	•	•	•
Aluminum 4-link integral rear suspension	•	•	•	Black chrome exhaust tips			
Rear subframe on 4 rubber mounts	•	•	•	Chrome exhaust tips			٠
Acoustically decoupled final drive with hydraulic rear mount	٠	•	•	Titanium-color front bumper grille insert			•
Front and rear anti-roll (stabilizer) bars	•	•	•	Shadowline trim	-		•
Twin-tube gas-pressure shock absorbers	•	•	•	Metallic paint	•		•
Engine-speed-sensitive power steering	•	•	•	Body-color exterior door and tailgate handles	•	•	•
Sport suspension calibration			•				
Adjustable ride height	O ¹	O ¹	•				
4-wheel anti-lock disc brakes with ventilated front discs; electronic front/rear proportioning	•	٠	•				

• Standard

- O Optional
- Premium Package
- Sport Package
 Rear Climate Package
 Cold Weather Package

 \triangle BMW center-installed accessory

For the full selection of

BMW X5 accessories,

BMW SAV center.

please see your authorized

¹ Requires Sport Package.

² Due to low-profile tires, please note: wheels, tires and suspension parts are more susceptible to road hazard and consequential damages. Performance tires are not recommended for driving in ice and snow.

Interior seating	3.0i	4.4i	4.8is
12-way power driver's and passenger's seat (includes 4-way power lumbar support) and memory system for driver's seat, steering wheel and outside mirrors (3 settings)	•	•	
12-way power front sport seats (includes 4-way power lumbar support) with 2-way manual thigh support adjustment, and memory system for driver's seat, steering wheel and outside mirrors (3 settings)		•	•
16-way power Comfort seats		0	0
3-stage heated front seats			•
Front-seat center console with armrest, phone accommodation, storage compartment	•	•	٠
Rear-seat center armrest	•	•	•
Heated rear seats (requires Cold Weather Package)	0	0	•
Power adjustable rear seatbacks	•	•	•
Split folding rear seats	•	•	•
Leatherette upholstery	•		
Dakota Leather upholstery (seating, head restraints and door trim)	⊘/♦	•	
Nappa Leather upholstery (seating, head restraints and door trim)			•
Leather shift knob, handbrake grip and boot	•	•	•
4-spoke, power tilt/telescopic leather- wrapped steering wheel with cruise, audio and phone ⁴ controls	٠	•	
3-spoke, power tilt/telescopic leather- wrapped sport steering wheel with cruise, audio and phone ⁴ controls	•	•	•
Heated steering wheel	O^5	O^5	0
Anthracite headliner			•
Dual front sun visors with illuminated mirrors	•	•	•
Ski bag			•
Rear-door-window sunshades	\diamond	\diamond	•
Fully finished cargo area with velour carpeting; tool kit under floor	•	•	•
Retractable cargo cover	•	•	•

Comfort and convenience	3.0i	4.4i	4.8is
Vehicle & Key Memory	•	•	•
Panoramic moonroof with fully automatic, two- piece glass panels, power slide and lift control, wind deflector and electric interior sunshade	0/♦	0/♦	•
Power windows with key-off operation; "one-touch" opening and closing of all door windows, anti-trapping feature, and opening from remote	•	•	•
Air conditioning	•	•	٠
Automatic front climate control with separate left/right temperature settings and automatic recirculation control	٠	•	•
Rear climate control	\$6	•	٠
Active-charcoal micro-filter ventilation	•	•	•
Keyless entry with multi-function remote control; 2-step unlocking and remote tailgate release	•	•	•
Park Distance Control (front and rear)	0	•	•
Automatic headlight control	•	•	•
Dual cupholders front and rear (total: 4-cup capacity)	•	•	•
BMW Ambiance Lighting	•	•	•
Automatic tilt-down of right outside mirror for visibility of curb when backing up; includes "puddle" lights	٠	•	•
Automatic-dimming rear-view mirrors with compass ⁷	0	•	٠
Privacy glass in rear windows	\diamond	\diamond	٠
Retractable cargo floor	0	0	0

Audio system

Anti-theft AM/FM stereo CD [®] radio with Radio Data System (RDS), 3-channel FM diversity antenna system	•	•	
High-fidelity 10-speaker sound system	•	•	
Premium high-fidelity 12-speaker sound system with Digital Sound Processing (DSP) and 2 subwoofers	0	0	٠
Pre-wiring for BMW mobile phone systems	•	•	•
iPod Seamless Integration System ⁹	Δ	Δ	Δ
SIRIUS Satellite Radio ⁹	Δ	Δ	Δ

³ Requires Leather upholstery or Premium Package. ⁴ When vehicle is so equipped.

⁵ Requires Cold Weather Package.

⁶ Requires Premium Package.

^a Includes both inside and outside mirrors. Inside mirror includes compass with digital read-out.
 ^a CD player not available with optional navigation system.
 ^a For additional information, please visit your authorized BMW SAV center.

Instrumentation and controls	3.0i	4.4i	4.8is
Service Interval Indicator	•	•	٠
Electronic analog instrumentation with LED illumination	•	•	•
Outside-temperature display	•	•	•
Check Control vehicle monitor	•	•	•
8-function on-board computer	•	٠	٠
On-board DVD-based navigation system (not available with in-dash CD player)	0	0	0
Time-delay courtesy lights with actuation from driver's exterior door handle or remote control; automatic switch-on when engine is turned off	٠	٠	•
Rear-window defroster	•	•	•
Interior tailgate release, electrically operated	•	•	•
Separately controllable front and rear reading lights	0	•	•
BMW Universal Transceiver (garage-door opener)	•	٠	٠
Tire pressure monitor	•	•	•
Chrome rings on instrument cluster surrounds		•	٠
Safety and security			

Dual front-impact airbag Supplementary Restraint System (SRS) with dual-threshold and dual-stage deployment	•	•	٠
3-point safety belts and head restraints at all seating positions	٠	•	٠
Front safety belts with automatic pretensioners and force limiters	•	•	•
Front- and rear-compartment Head Protection System (HPS) with front side-impact airbags	•	•	٠
Rear-door-mounted side-impact airbags	0	0	0
Integrated deployment logic for safety-belt pretensioners, airbags and post-impact safety measures	•	•	•
Adaptive Brake Lights	•	•	•
Battery Safety Terminal	•	•	٠
Central locking system	•	•	•
Coded Driveaway Protection	•	•	٠
Alarm system with operation from keyhead remote, interior motion detector	•	•	•
BMW Assist ¹⁰ with Bluetooth [®] wireless communication system	0/♦	0/♦	٠

BMW Maintenance Program
Full Maintenance ¹¹

Premium Package ¹²	3.0i	4.4i	4.8is
Dakota Leather upholstery (seating, head restraints and door trim)	♦/ ○	•	
Panoramic moonroof with fully automatic, 2-piece glass panels, power slide and lift control, wind deflector and electric interior sunshade	♦ IO	♦ /O	•
Power adjustable rear seatbacks	•	•	٠
BMW Assist ¹⁰ with Bluetooth [®] wireless communication system	♦/ ○	♦/ ○	•
Automatic-dimming rear-view mirrors including compass with digital read-out	0	•	•
Sport Package ¹²			
Sport suspension calibration			•
Shadowline trim			•
12-way power front sport seats (includes 4-way power lumbar support) with 2-way manual thigh support adjustment, and memory system for driver's seat, steering wheel and outside mirrors (3 settings)	1 ¹³	•	•
3-spoke, power tilt/telescopic leather- wrapped sport steering wheel with cruise, audio and phone ¹⁴ controls	-		٠
Chrome rings on instrument cluster surrounds			•
Anthracite headliner	•	•	•
Black chrome exhaust tips	•	•	
Titanium-color front bumper grille insert	-	-	•
18 x 8.5 Y Spoke (Styling 131) cast-alloy wheels, and 255/55R-18 all season tires	•		
18 x 8.5 Star Spoke (Styling 183) cast-alloy wheels, and 255/55R-18 all season tires		•	
19 x 9.0 front / 19 x 10.0 rear Star Spoke (Styling 132) wheels, and 255/50R-19 front, 285/45R-19 rear performance tires ^{15,16}		0	
Adjustable ride height ¹⁵	0	0	•
Rear Climate Package ¹²			
Rear climate control	↓17	•	٠
Privacy glass in rear windows	\diamond	\diamond	•
Rear-door-window sunshades	\diamond	\diamond	•
Cold Weather Package ¹²			
3-stage heated front seats			٠
High-pressure liquid headlight cleaning system			•
Ski bag			•

Standard

- O Optional
- Premium Package Sport Package
- ♦ Rear Climate Package
- Cold Weather Package

¹⁰Please see your authorized BMW center for limitations and rules on subscription services provided with BMW Assist. ¹¹ Full Maintenance Program covers all factory-recommended maintenance, as determined by the Service Interval Indicator, for 4 years or 50,000 miles, whichever comes first. Full Maintenance Program includes items that need replacement due to normal wear and tear, provided wear and tear exceeds BMW specifications. This includes items such as brake pads, brake rotors and wiper blades that are not covered by the original New Vehicle Limited Warranty. Any adjustments required due to normal operating conditions are also included. For exclusions and limitations, refer to the Service and Warranty Information booklet that came with your new BMW, or see your authorized BMW SAV center for details.

¹² Packages can be ordered together.

•

- ¹³ Requires Leather upholstery or Premium Package.
- ¹⁴ When vehicle is so equipped.
- ¹⁵ Requires Sport Package.

•

¹⁶ Due to low-profile tires, please note: wheels, tires and suspension parts are more susceptible to road hazard and consequential damages. Performance tires are not recommended for driving in ice and snow.

¹⁷ Requires Premium Package.

Performance data		3.0i	4.4i	4.8is	
Acceleration, 0-60 mph1	sec	7.8 (8.3)	6.8	5.9	
Top speed ²	mph	130	130	153	
Fuel economy, EPA est. mpg³ city/highway	manual automatic	15/21 16/21	16/22	16/21	

Accommodations				
Seating capacity	persons	5	5	5
Shoulder room, front/rear	in	58.0/57.2	58.0/57.2	58.0/57.2
Head room, front ⁴ /rear	in	39.9/38.5	39.9/38.5	39.9/38.5

General		3.0i	4.4i	4.8is
Curb weight	lbs	4652 (4696)	4927	5016
Weight distribution	front/rear, %	48.1/51.9 (48.6/51.4)	49.7/50.3	
Wheelbase	in	111.0	111.0	111.0
Track, front/rear	in	62.0/62.0	61.4/61.4	61.7/62.8
Length	in	183.7	183.7	183.7
Width	in	73.7	73.7	73.7
Height⁵	in	67.5	67.2	67.2
Ground clearance	in	8.3	8.0	6.5
Trailer-towing capaci	ty Ibs	6000	6000	6000

Chassis	3.0i	4.4i	4.8is
Front suspension	Struts, double-pivot lower arms, coil springs, twin-tube gas-pressure shock absorbers, anti-roll bar (Sport Package: sport suspension calibration)	Struts, double-pivot lower arms, coil springs, twin-tube gas-pressure shock absorbers, anti-roll bar (Sport Package: sport suspension calibration)	Struts, double-pivot lower arms, air springs, twin-tube gas-pressure shock absorbers, anti-roll bar
Rear suspension	4-link integral suspension in aluminum, coil springs, twin-tube gas-pressure shock absorbers, anti-roll bar (Sport Package: sport suspension calibration)	4-link integral suspension in aluminum, self-leveling air springs, twin-tube gas- pressure shock absorbers, anti-roll bar (Sport Package: sport suspension calibration)	4-link integral suspension in aluminum, self-leveling air springs, twin-tube gas- pressure shock absorbers, anti-roll bar
Steering type	Rack & pinion, engine-speed-sensitive variable power assist	Rack & pinion, engine-speed-sensitive variable power assist	Rack & pinion, engine-speed-sensitive variable power assist
Steering ratio	21.1:1	21.1:1	21.1:1
Turns, lock-to-lock	3.5	3.5	3.5
Turning circle, ft.	39.7	39.7	39.7
Wheels, standard	Cast alloy, 17 x 7.5 front & rear	Cast alloy, 18 x 8.5 front & rear	Cast alloy, 20 x 9.5 front, 20 x 10.5 rear
Wheels, optional (Sport Package) ⁶	Cast alloy, 18 x 8.5 front & rear	Cast alloy, 19 x 9.0 front, 19 x 10.0 rear	
Tires, standard	235/65R-17 all-season front & rear	255/55R-18 all-season front & rear	275/40R-20 front performance ⁶ 315/35R-20 rear performance ⁶
Tires, optional (Sport Package)	255/55R-18 all-season front & rear	255/50R-19 front performance, ⁶ 285/45R-19 rear performance ⁶	
4-wheel disc brakes (front/rear)	13.1-in. ventilated front, 12.8-in. solid rear with electronic brake proportioning, Anti-lock Braking System & Dynamic Brake Control	13.1-in. ventilated front, 12.8-in. ventilated rear with electronic brake proportioning, Anti-lock Braking System & Dynamic Brake Control	14.0-in. ventilated front, 12.8-in. ventilated rear with electronic brake proportioning, Anti-lock Braking System & Dynamic Brake Control
Stability-enhancement systems	Dynamic Stability Control Cornering Brake Control Hill Descent Control (HDC) xDrive	Dynamic Stability Control Cornering Brake Control Hill Descent Control (HDC) xDrive	Dynamic Stability Control Cornering Brake Control Hill Descent Control (HDC) xDrive

Figures in () refer to X5 3.0i with automatic transmission.

¹ BMW AG test results. Actual acceleration results may vary, depending on specification of vehicle; road and environmental conditions; testing procedures and driving style. These results should be used for comparison only and verification should not be attempted on public roads. **BMW urges you to obey all posted speed laws and** always wear safety belts.

² Top speed limited electronically.

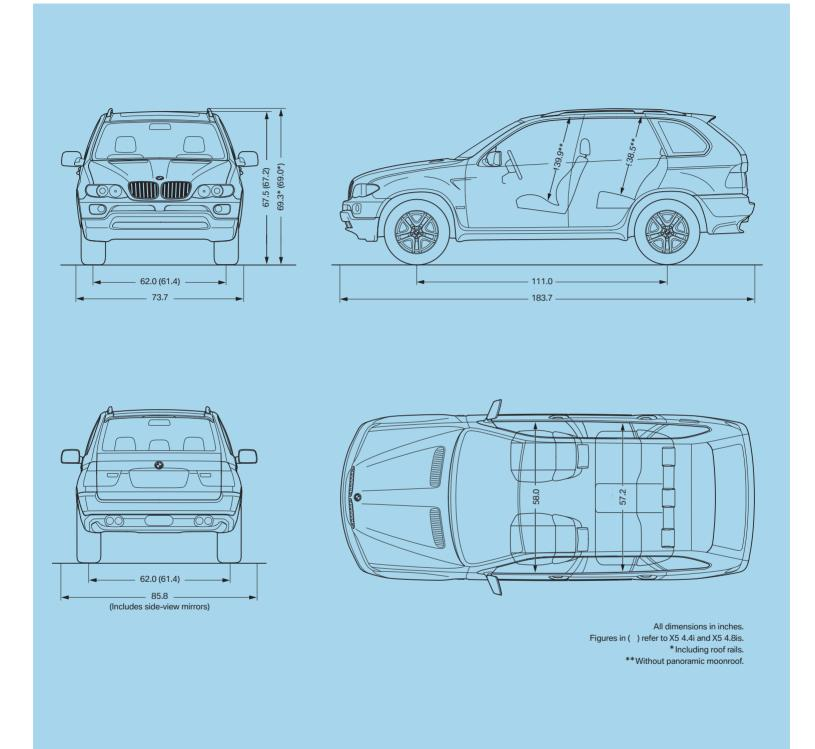
³ EPA-estimated figures are for comparison purposes only. Your actual mileage will vary, depending on speed, driving habits, trip length and driving conditions; actual mileage will most likely be lower.
 ⁴ Without moonroof.

 ⁶ Measurements do not include roof rail height of 1.8 inches.
 ⁶ Due to low-profile tires, please note: wheels, tires and suspension parts are more susceptible to road hazard and consequential damages. Performance tires are not recommended for driving in ice and snow.

Drivetrain	3.0i	4.4i	4.8is	
Drive system	Front engine/xDrive all-wheel drive system with All Season Traction	Front engine/xDrive all-wheel drive system with All Season Traction	Front engine/xDrive all-wheel drive system with All Season Traction	
Manual transmission	6-speed manual transmission	_	_	
Gear ratios	1st 5.13:1 2nd 2.83:1 3rd 1.78:1 4th 1.26:1 5th 1.00:1 6th 0.83:1 Reverse 4.64:1	- - - - -	- - - - -	
Final drive ratio	4. 10:1	-	-	
Automatic transmission	5-speed with Adaptive Transmission Control & STEPTRONIC automatic/ clutchless manual	6-speed with Adaptive Transmission Control & STEPTRONIC automatic/ clutchless manual	6-speed with Adaptive Transmission Control & STEPTRONIC automatic/ clutchless manual	
Gear ratios	1st 3.42:1 2nd 2.22:1 3rd 1.60:1 4th 1.00:1 5th 0.75:1 Reverse 3.03:1	1st 4.17:1 2nd 2.34:1 3rd 1.52:1 4th 1.14:1 5th 0.87:1 6th 0.69:1 Reverse 3.40:1	1st 4.17:1 2nd 2.34:1 3rd 1.52:1 4th 1.14:1 5th 0.87:1 6th 0.69:1 Reverse 3.40:1	
Final drive ratio	4. 10:1	4.10:1	3.91:1	
Body				
Туре	Unitized all-steel structure	Unitized all-steel structure	Unitized all-steel structure	
Aerodynamic drag coefficient Cd	0.35	0.36	0.38	
EPA classification	Light-duty truck	Light-duty truck	Light-duty truck	
Engine				
Engine type	DOHC 24-valve inline six-cylinder	4-overhead-cam 32-valve V-8	4-overhead-cam 32-valve V-8	
Bore x stroke, in/mm	3.31 x 3.53 / 84.0 x 89.6	3.62 x 3.26 / 92.0 x 82.7	3.66 x 3.48 / 93.0 x 88.3	
Displacement, cu in/cc	181.8/2979	268.4 / 4398	292.9 / 4799	
Compression ratio	10.2:1	10.0:1	10.5:1	
Power @ rpm, hp	225 @ 5900	315 @ 5400	355 @ 6200	
Torque @ rpm, lb-ft	214 @ 3500	324 @ 3600	369 @ 3500	
Engine-management system	Siemens MS43; Double-VANOS steplessly variable intake and exhaust valve timing, engine cooling & other functions included in control strategy	Motronic ME 9.2.1; Valvetronic variable valve lift, Double-VANOS steplessly variable intake and exhaust valve timing, engine cooling & other functions included in control strategy	Motronic ME 9.2.1; Valvetronic variable valve lift, Double-VANOS steplessly variable intake and exhaust valve timing, engine cooling & other functions included in control strategy	
Fuel requirement	Premium unleaded (min. 91 octane)	Premium unleaded (min. 91 octane)	Premium unleaded (min. 91 octane)	
Fuel capacity, U.S. gal	24.3	24.3	24.3	
Emission control	3-way catalytic converter, dual oxygen sensors, secondary air injection, closed-loop mixture control (50 states)	3-way catalytic converter, dual oxygen sensors, secondary air injection, closed-loop mixture control (50 states)	3-way catalytic converter, dual oxygen sensors, secondary air injection, closed-loop mixture control (50 states)	
Emissions certification*	Ultra-Low Emission Vehicle (ULEV)	Low Emission Vehicle (LEV)	Low Emission Vehicle (LEV)	
* EPA/California Air Resources Board				

* EPA/California Air Resources Board

All vehicle specifications contained in this document are based on the latest product information available at the time of printing. BMW reserves the right to make changes, without notice, in colors, materials, equipment, specifications and models. Further information can be obtained from your authorized BMW SAV center or bmwusa.com.



Make your mark on the X5. Have the Sports Activity Vehicle you've always

wanted. Exactly the way you've always wanted it. BMW gives you the choice. Don't compromise! ■

U.S. Distributor: BMW of North America, LLC, Woodcliff Lake, NJ 07677. All illustrations and specifications contained in this brochure are based on the latest product information available at the time of printing. BMW reserves the right to make changes at any time, without notice, in colors, materials, equipment, specifications and models. BMW may, subject to legal requirements, determine the Model Year designation of its vehicles. The Model Year designation on any particular model may be longer or shorter than 12 months. Some vehicles pictured may contain non-U.S. equipment. Some model may be shown with optional equipment. Furtherinformation can be obtained from your authorized BMW SAV center or bmwusa.com.

©2005 BMW of North America, LLC. Not to be reproduced wholly or in part without written permission of BMW of North America, LLC. The BMW name and logo are registered trademarks.

All vehicle specifications contained in this document are based on the latest product information available at the time of printing. BMW reserves the right to make changes, without notice, in colors, materials, equipment, specifications and models. Further information can be obtained from your authorized BMW SAV center or bmwusa.com.